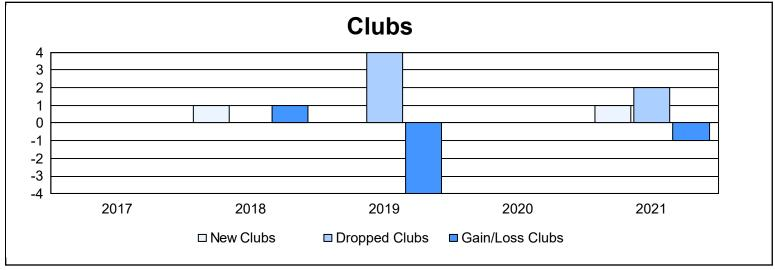
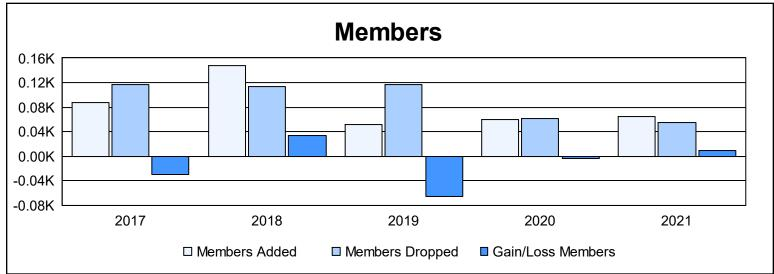
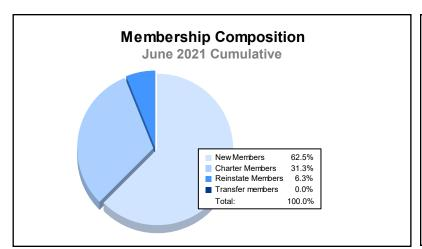
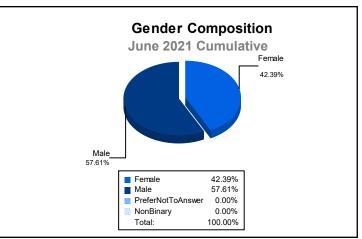
District 40 N As of June 2021 Cumulative

Year	New Clubs	Dropped Clubs	Gain/ Loss Clubs	New Members	Charter Members	Reinstate Members	Transfer Members	Total Member Added	Total Members Dropped	Gain/ Loss Members
2016-2017	0	0	0	67	0	17	3	87	116	-29
2017-2018	1	0	1	106	31	2	8	147	113	34
2018-2019	0	4	-4	46	0	1	4	51	116	-65
2019-2020	0	0	0	43	1	9	6	59	62	-3
2020-2021	1	2	-1	40	20	4	0	64	55	9
Average	0	1	-1	60	10	7	4	82	92	-11









MBR0065 Page 2 of 2 5/10/2022 2:54:17AM